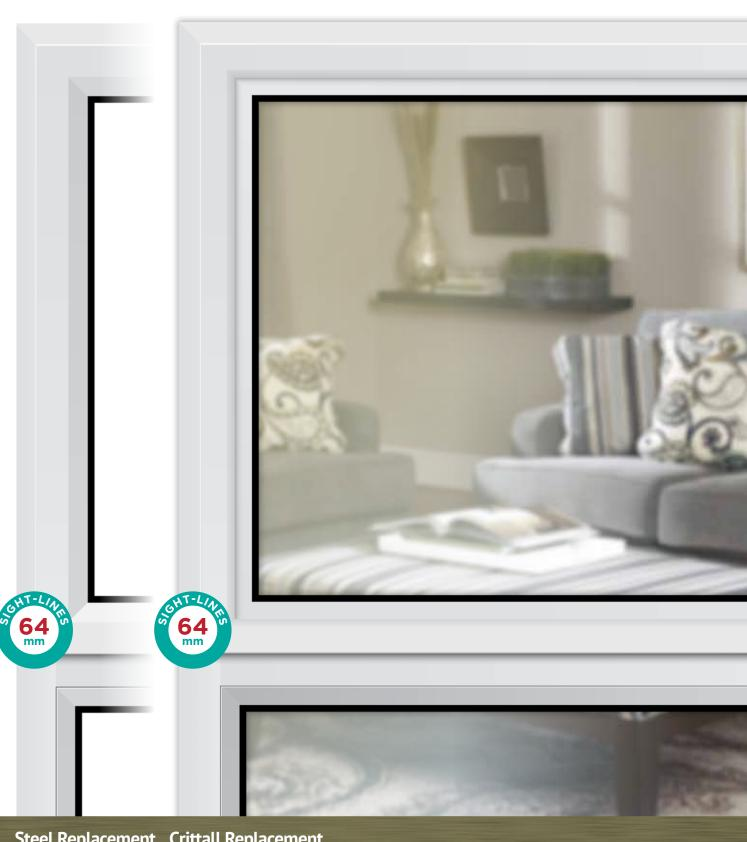


# HERITAGE aluminium

Internally-beaded Steel-replacement Casement Windows with slim-rebated sashes



**Steel Replacement** AW614 Sash

**Crittall Replacement** AW686 Sash

### HARDWARE OPTIONS

A select range of hardware finishes are available to suit contemporary or traditional installations.



### STANDARD FINISHES

Pure White **RAL 9010** GLOSS

Jet Black **RAL 9005** MATT

Anthracite Grey RAL 7016 **MATT** 

Chocolate Brown RAL 8017 MATT



### **OPTIONAL FINISHES**

A wide range of RAL colours and finishes are available to complement any style or period of home

### **ADDITIONAL HARDWARE OPTIONS**



### **CONTEMPORARY FINISHES**





ANTIQUE BLACK



GOLD

BRIGHT

\*\* Due to different suppliers, hardware names for the contemporary finishes DO NOT correspond with the names of the traditional finishes



BLACK



POLISHED CHROME



SATIN CHROME





ELECTRO





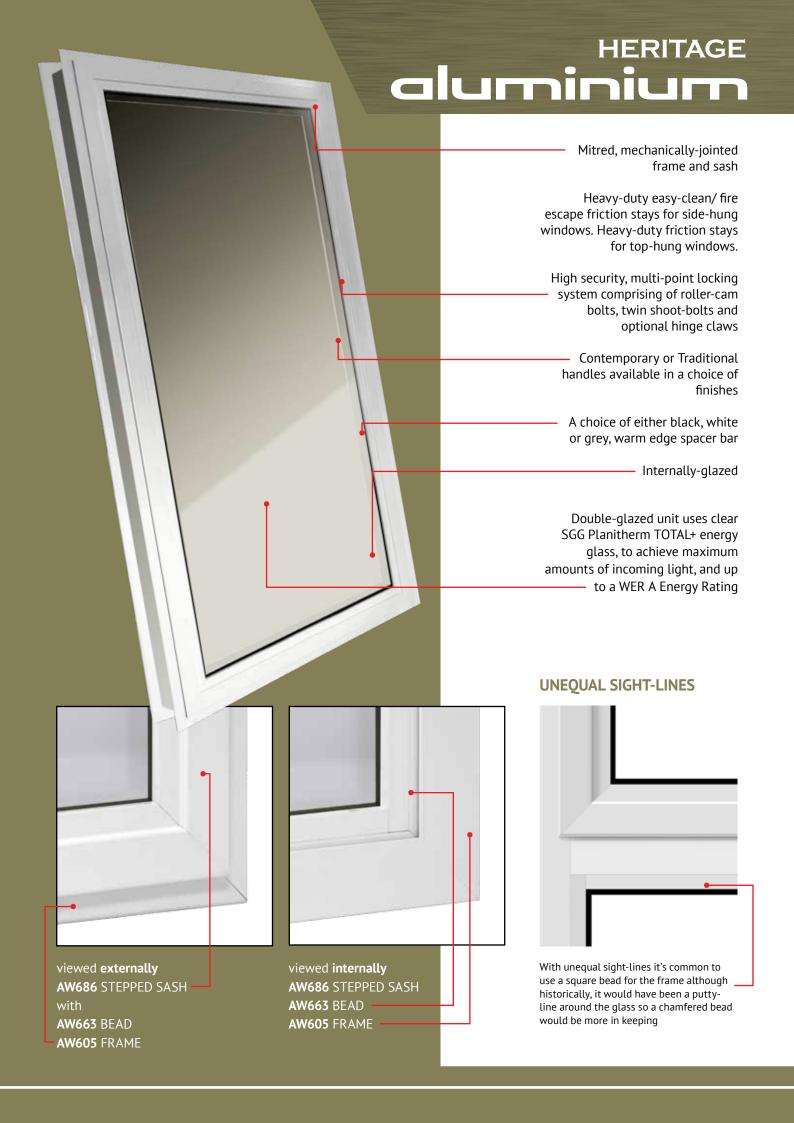
WHITE

ANTIQUE **BRONZE** 

BRONZE **RED TINT** 

PEWTER PATINA

GRAPHITE



# HERITAGE aluminium




## STANDARD EASY-CLEAN HINGES



The Easy-Clean hinges enable the sash to be opened at 90 degrees



By pressing down on the purple button, the sash is released and can slide along it's hinge runner



This now gives access to the front of the sash from indoors for cleaning.

### CHOICE OF OUTER FRAMES

Choice of a featured, deep-rebate 70mm outer frame or our standard 58mm outer frame.

### GLOSS OR MATT FINISH

Gloss finish reduces cleaning and maintenance and retains a cleaner look for longer, helping resist airborne pollutants and moulds. The matt finish creates a flatter, more contemporary appearance.

### CHOICE OF FINISHES

A selection of standard colours or a wide range of RAL colours are available.

### ENERGY EFFICIENCY

Unique nylon polyamide thermal break design helps improve thermal performance by separating the inner and outer frame and sash.

# Gloss finish reduces cleaning and ma airborne pollutants and moulds. The A selection of sunique nylon polyamide thermal brushed the selection of selections and manairborne pollutants and moulds. The A selection of selection of selections are selected as a selection of selections are selected as a selection of selection of selections are selected as a selection of selection of selections are selected as a selection of selection of selections are selected as a selection of selection of selections are selected as a selection of selection of selections are selected as a selection of selection of selections are selected as a selection of selection of selections are selected as a selection of selection of selections are selected as a select

### AW614 SASH

The AW614 is a slim rebate sash with a distinctive chamfered (or bevelled) profile around the glass to replicate the putty line that would have traditionally retained the glass in period steel and timber windows

### AW686 SASH

The AW686 is a slim rebate sash with a stepped profile that matches the popular Crittall steel windows of the last century.

Crittall Replacement AW686 Sash

www.**platinum**nrg.co.uk